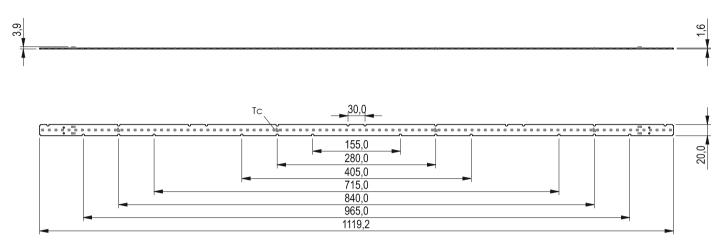
## LIN 1120x20mm CRI80 4400lm 240/480mA 2C+R HE

### Drawing



#### Technical data

Nominal forward current	240 / 480 mA		
Maximum forward current	450 / 900 mA		
Ambient temperature range	-25 +45°C		
tc	85°C		
tp rated	45°C		
Lumen maintenance L70B50	>72000h		
Max. working voltage for insulation	400 V		
Insulation test voltage	1800 V		
Classification acc. to IEC 62031	Built-in		
Risk group (IEC 62471)	RG1		
Type of protection	IP00		
Beam characteristic	120 °		

#### **Product details**

- Built-in LED module
- Long life-time
- Ideal for linear luminaires
- Perfectly uniform light
- 5 years guarantee

1E

## LIN 1120x20mm CRI80 4400lm 240/480mA 2C+R HE

Product code	Photometric code	Useful luminous flux at tp=25 ℃	Expected luminous flux at tp rated	Forward current	Min. forward voltage at tp=85 °C	Max. forward voltage at tp=25 °C	Power consumption at tp=25 °C	Efficacy at tp=25 °C	Expected efficacy of at tp rated	Energy classification
A11220-840-4400-240-2C+R-HE	840/359	4440 lm	4310 lm	240 mA	87,6 V	92,8 V	21,8 W	203 lm/W	199 lm/W	В
A11220-840-4400-480-2C+R-HE	840/359	4440 lm	4310 lm	480 mA	43,8 V	46,4 V	21,8 W	203 lm/W	199 lm/W	В

	Temperature multiplier	
Temperature	Expected luminous flux	Efficacy
tp 25 ℃	1	1
tp 45 ℃	0,96	0,97
tp 65 ℃	0,93	0,94
tp 85 °C	0,89	0,91
	Nominal current multiplier	
Nominal current	Expected luminous flux	Efficacy
90 mA	0,38	1,02
120 mA	0,51	1,02
150 mA	0,63	1,01
180 mA	0,76	1,01
210 mA	0,88	1,00
240 mA	1,00	1,00
270 mA	1,12	1,00
300 mA	1,24	0,99
330 mA	1,36	0,99
360 mA	1,47	0,98
390 mA	1,59	0,98
420 mA	1,70	0,97
450 mA	1,82	0,97

### Thermal details

Temperature has a great influence on the lifetime of LED products. Exceeding the permissible temperatures can significantly shorten the life of the module or even lead to its destruction. It is necessary to verify compliance with the maximum allowable temperature at the reference point under stable operating conditions. The maximum value should be determined based on the application-specific worst-case conditions. Both reference point temperatures (tc and tp) are measured at the same location.

### Instalation

The module are not protected against overvoltages, overcurrents, overloads or short-circuit currents. Wrong polarity can damage the module. The module must be powered by a SELV or non-SELV constant current LED driver. Module can be mounted diectly on earthed metal parts of luminaire only when max working voltage for insulation is highier than max. output voltage of LED driver (also againt earth). Otherwise additional insulation between LED module and heat sink is required. At voltages > 60 V an additional protection against direct touch (test finger) to the light emitting side of the module has to be guaranteed. This is typically achieved by means of a non removable light distributor over the module or by a suitable luminaire construction.

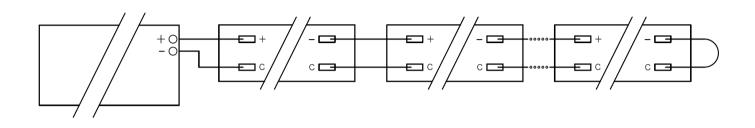


# LIN 1120x20mm CRI80 4400lm 240/480mA 2C+R HE

### **Risk of sulfurization**

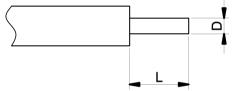
The LED uses a silver-plated lead frame and its surface color may change to black (or dark colored) when it is exposed to sulfur (S),chlorine (Cl) or other halogen compound. Sulfurization of lead frame may cause intensity degradation, change of chromaticity coordinates and, in extreme cases, open circuit. It requires caution. Due to possible sulfurization of lead frame, the LED Modules should not be usedand stored together with oxidizing substances made of materials such as rubber, plain paper, lead solder cream, etc.

#### Wiring example



#### Wiring type and cross section

The wiring can be in stranded wires or solid with a cross section of 0.2 to 0.75mm<sup>2</sup>.



D	Min	Max	
D - wire cross section	0,2mm <sup>2</sup>	0,5mm²	
L - strip lenght	Min	Max	
	7,5mm	9,5mm	

#### Photometric code

1 digit	2+3 digit	4 digit	5 digit	6 digit
CRI	Colour temperature in Kelvin x 100	MacAdam initial	Mac Adam after 25 % of the lifetime ( max. 6000 h )	Luminous flux after 25% of the lifetime (max. 6000 h)
7 70-79				7 ≥ 70
8 80-89				8 ≥ 80
9 ≥90				9 ≥ 90